

High-sensitivity High-resolution Portable Raman Spectrometer

ATR3110PS

Feature:

- Ultra-high sensitivity FFT-CCD TE-cooled;
- low noise circuit;
- Powerful embedded software;
- > Fluorescent background eliminate;
- Peak finding and display;Win 10 operation system;
- ➤ USB 2.0;
- User friendly human-machine interface;
- Remote control via LAN;

Application:

- Biological science
- Pharmaceutical engineering
- Forensic analysis
- > Agriculture and food safety
- Gemstone
- Environmental science



Description:

ATR3110PS Raman Spectrometer is TE-cooled, high-sensitivity, enhanced designed for broadband ranges. all of optical path, PCB, signal processing method have been made optimized processed to obtain >15times higher SNR than ATR20007, nearly 100 times higher than 2000cm-1. ATR3110PS employs low noise CCD signal process circuit, noise<3counts.

ATR3110PS employs 110/220V power supply, DC supply via 5V adaptor. Easy to take and field operation.

PN	Wavelength	Wavenumber			
	(nm)	range cm-1			
ATR3110PS-473	473	200-4000			
ATR3110PS-532	532	200-3600			
ATR3110PS-785-27	7 785	200-2700			
ATR3110PS-785-40		200-4300			
ATR3110PS-830	830	200-4000			
ATR3110PS-1064	1064	200-2600			
Available in custom made wavelength					

Remark:

1

- Measuring method is based on ASTM E2529-06;
- Available in custom design, resolution can be increased by around 1/3, resulting in lower sensitivity;



1 Specifications

ATR3110PS System				
Operating system	Windows			
Integration time	6ms-30mins			
Power voltage	DC 5V(+/-5%)			
Operating Temp	-10~40 °C			
Operating humidity	< 95%			
Dimension(L*W*H)	30×22.5×13.2 cm			
Weight	5.5 Kg			
Reliability				
Spectral stability	σ/μ < 0.5% (COT 8 hours)			
Temp stability	Spectral shift ≤ 1 cm ⁻¹ (10-40 °C)			
Variation of intensity (in 5 ~ 40 °C)	<±5%			
Optical parameters				
Spectral range (cm ⁻¹)	200-2700	200-3500	200-4300	
resolution (cm ⁻¹) / 50µm slit size	6.5nm	9nm	12nm	
SNR	>3000:1 (918 cm ⁻¹ of Acetonitrile, 10s accumulation, 200mW)			
Sensitivity	3200:1			
Optical system	f/4 C-T crossed optical path			
focusing	98 mm for incidence and output			
Detector				
Item	Ultra-high sensitivity, quick cooling CCD			
Detector cooled down to	-5 ℃			
Detecting range	200-1100 nm			
Effective pixels	2048*64			
	50000: 1			
Dynamic range	50000: 1			
Dynamic range Pixel size	50000: 1 14μm×200μm			
Pixel size				
Pixel size Exciting Laser	14µm×200µm			
Pixel size Exciting Laser Central wavelength	14μm×200μm 785nm (+/-1nm)			
Pixel size Exciting Laser Central wavelength FWHM	14μm×200μm 785nm (+/-1nm) 0.08 nm			



Operating distance	6 mm
Rayleigh scattering resistance	OD>8
Numerical Aperture	0.3
Aperture	7mm

2 Optical Performance

2.1 General spectral performance

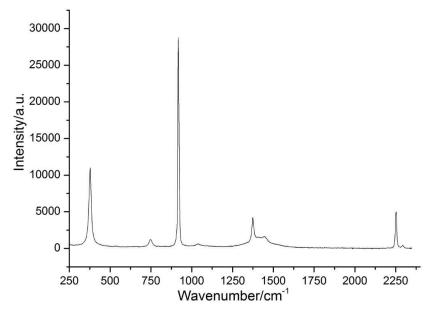


Figure 1 Raman spectra of acetonitrile



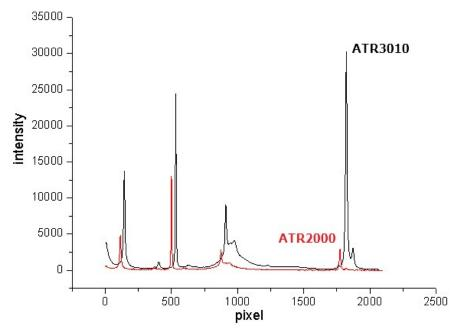


Figure 2 Sensitive of ATR3000 vs ATR2000

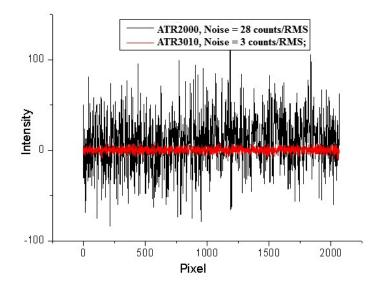


Figure 3 Noise of ATR3000 vs ATR2000

4



2.2 Spectral Resolution

2.2.1 Raman spectral of Tylenol

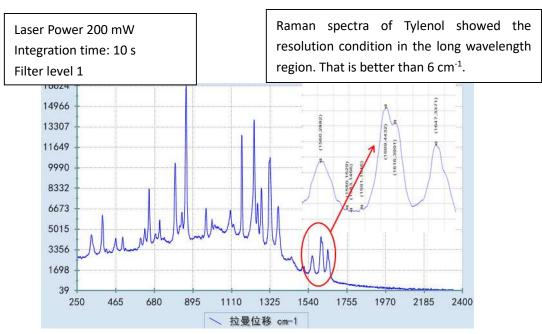


Fig. 2.2 Raman spectrum of Tylenol, the vibration mode 1610/1615 cm⁻¹ can be resolved.

2.2.2 Raman spectral of petrol

Laser Power 200 mW Integration time: 10 s

Filter level 1

Raman spectra of petrol 93# showed the resolution condition in the short wavelength region.



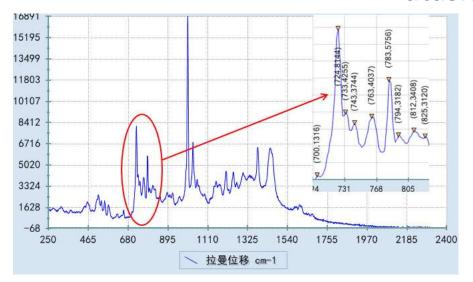


Fig. 2.3 Raman spectrum of petrol 93#, the vibration mode 723/732/742cm⁻¹ can be resolved.

3 Reliability

Figure 3.1 and Figure 3.2 showed the temperature reliability testing results of fives ATR3000 portable Raman spectrometers. The testing temperature range was from 5 °C to 40 °C. The spectrometer was kept more than 1 hour at every temperature spots. Acetonitrile was used as the standard sample in the testing. The testing results were calculated using 918 cm⁻¹ of acetonitrile. The wavenumber shift was 1 cm⁻¹ or less(as show in Fig. 3.1). The peak intensity variation was less than 10% (as show in Fig. 4).

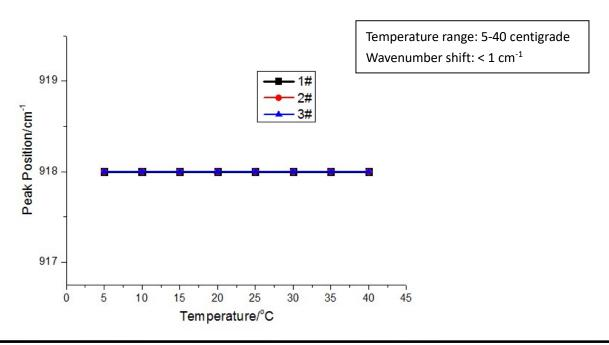




Fig. 3.1 Wavenumber shift results testing from 5 $^{\circ}$ C to 40 $^{\circ}$ C of fives ATR3000 portable Raman spectrometers

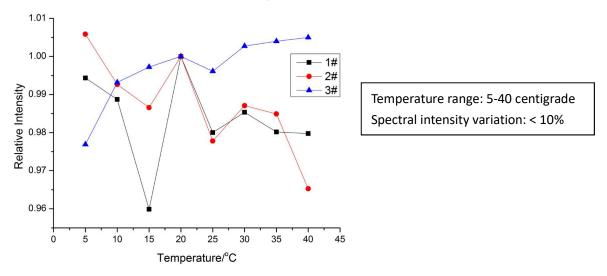


Figure 4 Intensity variation testing from 5 °C to 40 °C of three ATR3000 portable Raman spectrometers



Figure 5 Intensity variation -10 °C to 40 °C of ATR3000 portable Raman spectrometers, sample is alcohol.



2. Measuring accessories







Fig 2 Solid, powder measuring probe





Fig 1 Fluid sample cell (Thermo bottle)





Fig 2 Fluid sample cell (Liquid chromatography bottle) (Optional)





Fig 5 Raman probe gun (optional)



Fig 6 Measuring adjustable holder (Optional)

3. Other excitation wavelength:



ITEM No.	Excitation Wavelength (nm)	Maximum laser power (mW)	Spectral range (cm ⁻¹)	resolution (cm ⁻¹)	Feature	
ATRPS31100-2	7		200-2700	6		
ATRPS31100-3	5 785	550	200-3500	8	Available for most application	
ATRPS31100-4	3		200-4300	10		
ATR3110PS- 1064	1064	500	200-2600	13	Fluorescence-free, non- destructive ,high-sensitivity, high- SNR, Available samples: dark-color samples, fluorescence sample, biology sample, bacteria, plastic, fuel, petroleum product, vegetable oil, explosive etc.	
ATR3110PS-83	0 830	550	200-3300	7	higher skin permeance suit to biological samples, eg. Non- invasive blood glucose, early cancer diagnosis	
ATR3110PS-266	266	50	200-3000	25		
ATR3110PS-532	532	100	200-3600	10		
ATR3110PS-633	633	80	200-3200	10		